## **B220PXE** Comfort XEV 21,75 m





The new B220PXE platform integrates the double "up-and-over" articulation with an innovative telescopic boom and end mounted basket.

Simple, with excellent outreach, you can overcome obstacles and reach areas that have been inaccessible until now without using more complex machinery.

Rigid, easy and technologically advanced: up to 250 kg max with horizontal reach of 11.25 m and 80kg capacity in the basket.







## **PX-series**

## **B220PXE**Comfort XEV

- End mounted basket for precision work (chimneys, roofs, balconies, solar panels etc.) which lowers the cage flat to the ground.
- Pantographs with balanced overall dimensions, ease of use and great performance.
- 360° rotation without restrictions with 250 kg in the basket up to the maximum height.
- Vertical, vehicle- width stabilization.
- Simple and intuitive controls.
- Light weight but robust structure.
- Up and over with 11.25 meters of outreach and 80kg of capacity in the basket.
- Easy and intuitive, ideal for self-drive rental.
- Control systems among the most advanced, precise and responsive in use.
- · Compact and balanced on the road like a normal car.

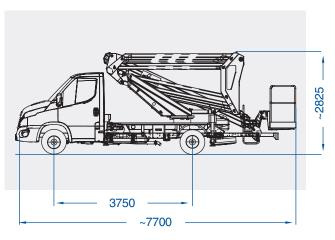


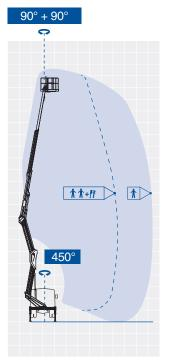
Model	Working	Max.	Basket	Turret	Basket	GVW
	Height (m)*	Outreach (m)*	Capacity (kg)	Rotation (°)	Rotation (°)	min. (to)*
<b>B220PXE Comfort XEV</b>	21,75	11,25/8,30	80/250	450	90 + 90	3,5

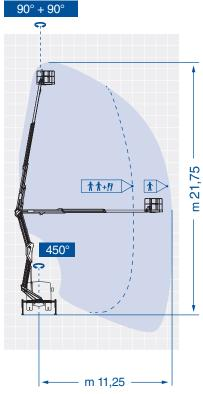
\* Depending on the vehicle

## **B220PXE Comfort XEV**











GSR S.p.A. a socio unico | Via Lea Giaccaglia, 5 - 47924 Rimini (RN) - Italia Tel. + 39 0541 397811 | www.gsrspa.it | sales@gsrspa.it